## Roll & Match ST. PATRICK'S DAY 8 Maich

10 different designs with 2 choices for each!



How Mon

## Instructions Roll & Match




- Roll the dice to select a shape
- Find matching pattern block shape
  - place shape on the mat.
    - keep rolling and matching until the matis full.

 When the mat is complete, count how many of each shape and write it in the box.

## Instructions Roll & Color

- Roll the dice to select a shape
- Find matching pattern block shape
- place shape on the mat.
- Color the shape to match
- keep rolling and matching until the mat is full.
  - When the mat is complete, count how many of each shape and write it in the box.





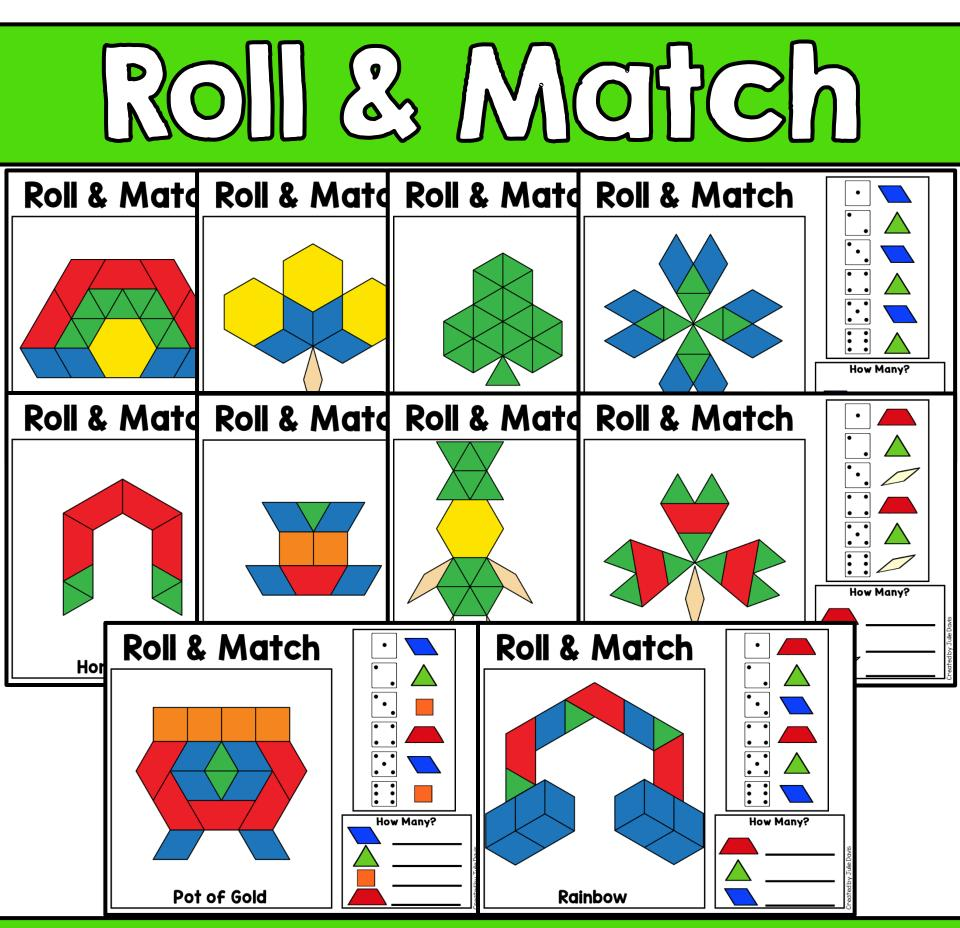
#### Materials Needed

- Pattern Block mats
- Pattern Blocks
- Crayons (if using coloring version)
- Dice
- Pencil

#### 2 Ways to Use

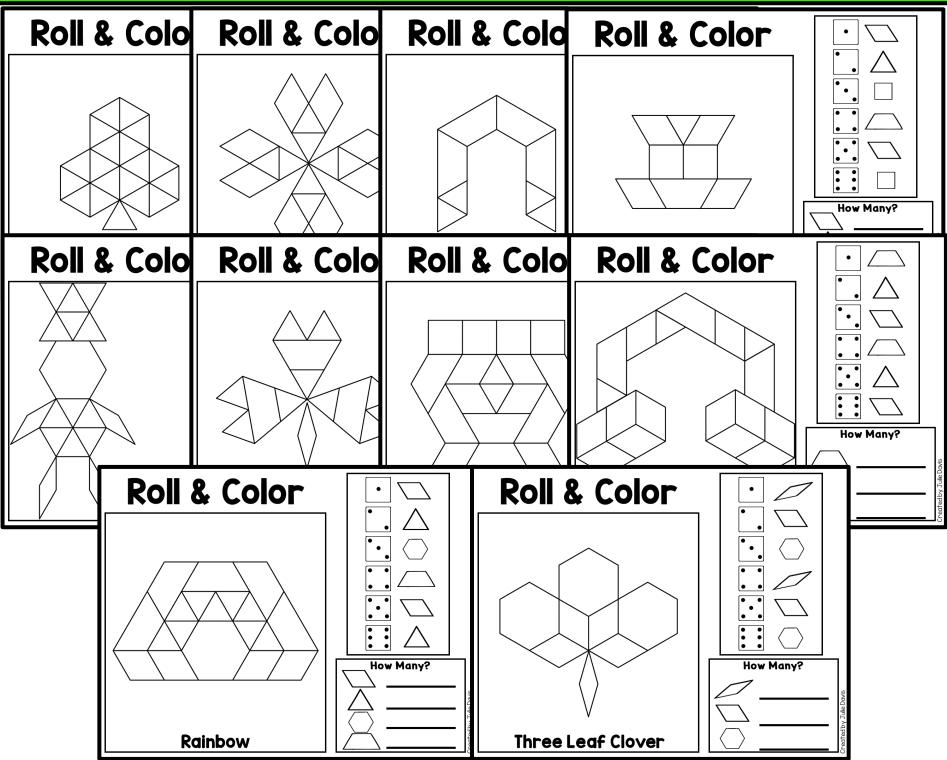
- Centers
- Morning Work
- Early Finishers
- STEM bins
- Indoor Recess





10 color images included





#### 10 blackline images included

## What others are saying....

"This resource was perfect for independent shape and color practice! My students loved sharing their creations!" "An AMAZING resource; thank you for sharing your hard work and creativity with others!"

"It started a discussion on shapes and allowed the kids to get used to using math manipulatives as well. We will be using these again this year! Great resource!"

# Want to use this all year long?

### Check out the year long bundle!

