

Spin & Match MEGA BUNDLE



Instructions

Spin & Match



Students will use a paper clip and a pencil to place on the Spinner and Spin a shape. The student will then name the shape, find a pattern block the same shape, and place it on the mat. Students will keep Spinning and match until the mat is full. When the mat is complete, the student will count how many of each shape and write it in the box.

Spin & Color



Students will use a paper clip and a pencil to place on the Spinner and Spin a shape. The student will then name the shape, find the matching pattern block, and color it the same color. Students will keep Spinning and coloring until the mat is full. When the mat is complete, the student will count how many of each shape and write it in the box.

Spin and Match Holidays Included:







Spin & Matchn & Matchn & Matchn & Match

EASTER EARTH DAY CINCO DE MAYO DEPENDENCE DAY










Spin & Match HALLOWEEN





different designs with 2 choices for each!



Spin and Match Holidays Included:

