


Roll, Snap & Graph MEGA BUNDLE



10 different designs in each pack!

Instructions Roll, Snap, and Graph





Students will use a dice to roll a colored snap cube. The student will then find a matching snap cube and place it on the mat. The student will then color in one square on the graphing recording sheet above the matching color. Students will keep rolling, matching, and graphing until the mat is full. Once the mat is full, students can compare each column of the graph to see which color is the greatest and the least.

0 mots included Holidays Included:

Roll, Snap & Graph **VALENTINE'S DAY**

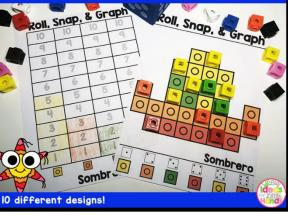


Roll, Snap & Graph EARTH DAY





Roll, Snap & Graph **CINCO DE MAYO**





Roll, Snap & Graph INDEPENDENCE DAY

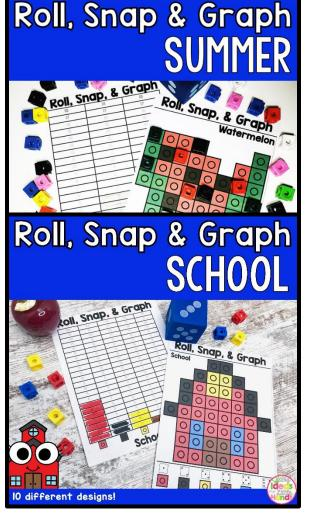


as they are

Posted to my

0 mais included Themes Included:







Roll, Snap & Graph OCEAN



will be added

as they are

Posted to my store!