

#### Roll, Snap, & Graph SEASONS BUNDLE



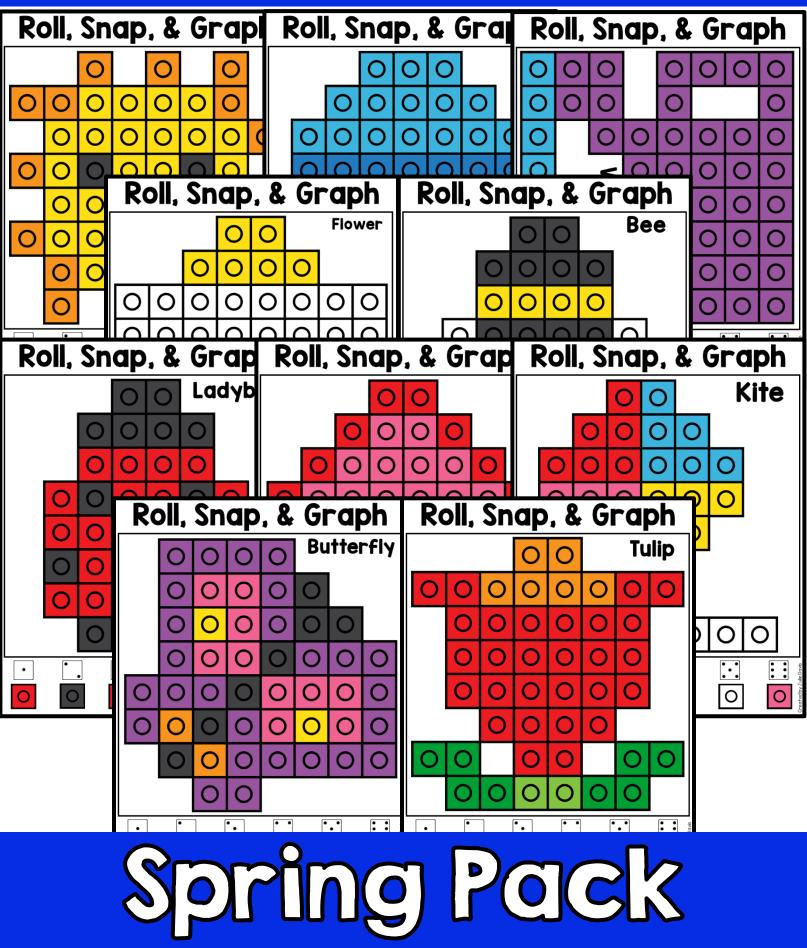
10 different designs for each pack!

## Instructions Roll, Snap, and Graph

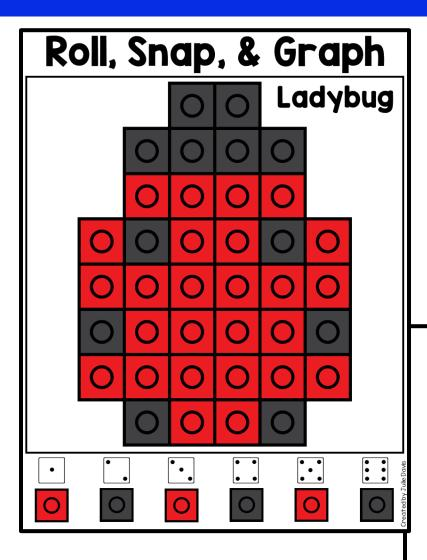




Students will use a dice to roll a colored snap cube. The student will then find a matching snap cube and place it on the mat. The student will then color in one square on the graphing recording sheet above the matching color. Students will keep rolling, matching, and graphing until the mat is full. Once the mat is full, students can compare each column of the graph to see which color is the greatest and the least.




# Each mat includes a corresponding graph

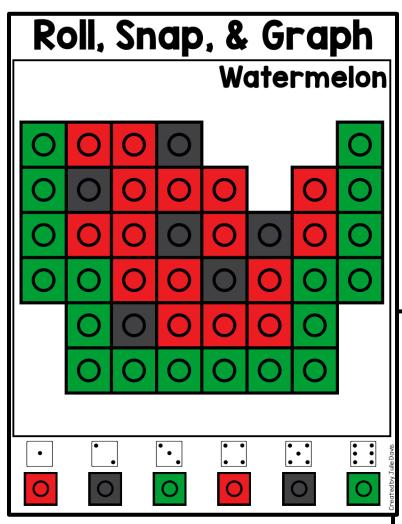


Roll, Snap,	&	Graph
-------------	---	-------

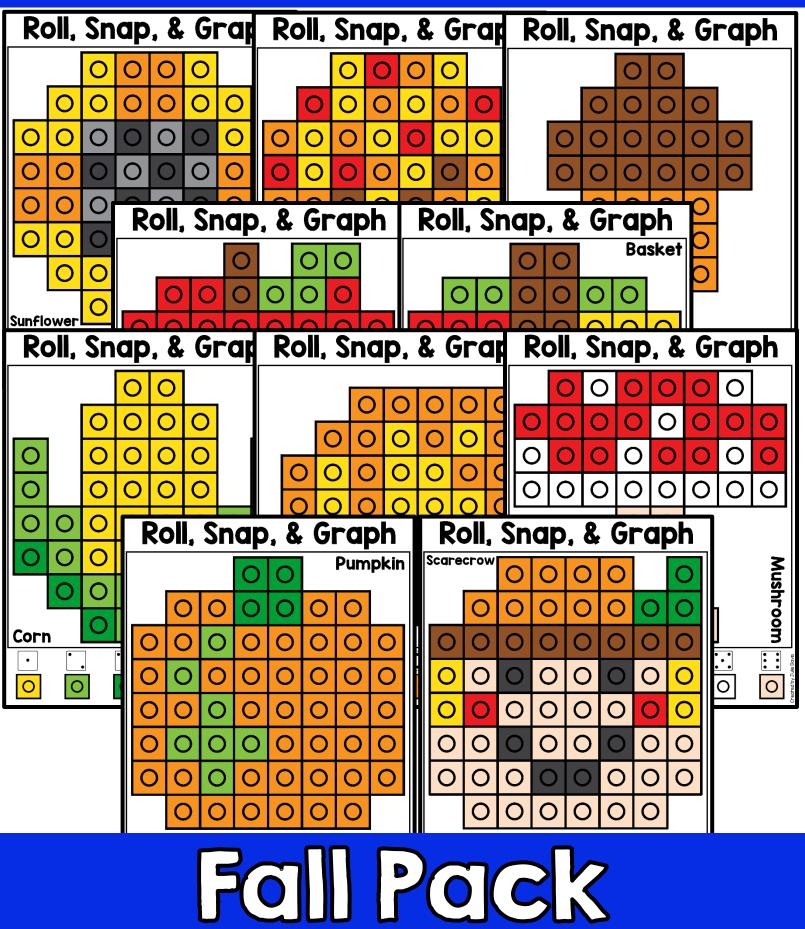
Ladybug			
_			
3	3		
4	4		
5	5		
6	6		
7	7		
8	8		
q	q		
10	10		
12	12		
13	13		
14	14		
15	15		
16	16		
17	17		
18	18		
9	9		
20	20		
21	21		
22	22		
23	23		
24	24		
25	25		
26	26		



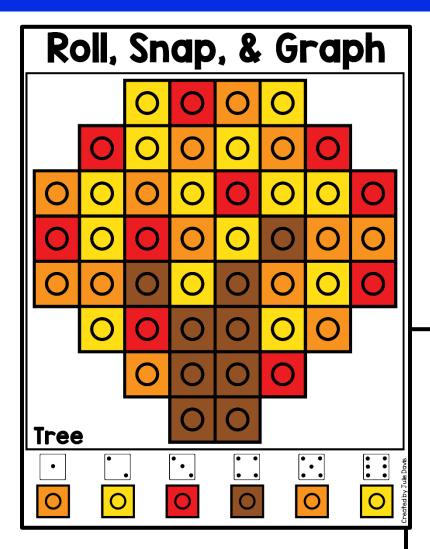
#### Each mat includes a corresponding graph



Roll, S	nap. &	Graph		
		18		
17	17	7		
16	16	16		
15	15	15		
0-}	14	14		
13	13	13		
12	12	12		
		II		
10	10	10		
٩	٩	q		
8	8	8		
7	7	7		
6	6	6		
5	5	5		
4	4	4		
3	3	3		
2	2	2		
0	0	on in the second		
Watermelon				




# Each mat includes a corresponding graph



#### Roll, Snap, & Graph

14	14	14	14		
3	13	13	13		
12	12	12	12		
10	10	10	10		
٩	٩	٩	٩		
8	8	8	8		
7	7	7	7		
6	6	6	6		
5	5	5	5		
4	4	4	4		
3	3	3	3		
2	2	2	2		
I					
0	0	0	0		
	Tree				



# Each mat includes a corresponding graph

