

Teacher Led Games

Each activity has a teacher direction page and a variety of options to allow for game play throughout the school year!

Match It Up

Materials:
• Game Mat
• Colored Snap Cubes

Directions:
1. Give each student a Game Mat and snap cubes.
2. Students will name the sounds on the right side of the game mat.
3. Use the color snap cubes to cover the pictures with the matching beginning sounds.

Match & Cover

Materials:
• Match and Cover Board
• Match and Cover Cards of your choice (2 options: beginning sound to letter or beginning sound to beginning sound)

Directions:
Students will get a board and a set of cards to go with the board.
Students will cover the

Trash It!

Materials:
• Beginning Sounds Strips
• Trash Can cut outs

Directions:
Student will pick a beginning sound strip. Student will find the beginning sound on the picture that does not match (does not begin with the sound) and trash it by placing the trash can on the picture.

SWAT!

Materials:
• Fly Sound Cards
• Fly Swatter

Directions:
1. Teacher will scatter the beginning sounds being practiced on the table.
2. The teacher will call out a sound. The first student to find the sound and "swat" the picture with the fly swatter can keep the fly card.
3. The teacher will keep calling sounds and repeating until the cards are gone.

Roll & Read

Materials:
• Roll and Read Sheet
• Dice


Directions:
1. Pick a Roll and Read Sheet.
2. The first student will roll the dice.
3. Look at the number rolled and find the matching row on the Roll and Read sheet.
4. Student will name the beginning sounds on the row that was rolled.
5. The next student will roll the dice and find the matching row and read those beginning sounds.
6. Keep repeating until all rows are read or time is up.

Up/Thumbs Down


Directions:
Student will pick a beginning sound strip. Student will find the beginning sound on the picture that does not match (does not begin with the sound) and trash it by placing the trash can on the picture.

Directions:
Student will pick a beginning sound strip. Student will find the beginning sound on the picture that does not match (does not begin with the sound) and trash it by placing the trash can on the picture.


What's Included:




BINGO




Thumbs Up/Thumbs Down




Match and Cover



Trash It!



Road Races



Feed Me!






And More!!!




What's Included:


Each game has a color version and a black and white version to save you ink. Fun tip: Print the black and white version on colored paper!




Ways to Use



Small Group Games




Small Group Warm-Ups



Center Activities



Perfect to use with
Substitutes




Great for Classroom
Volunteers


Buy the Bundle and Save!

CLICK HERE TO CHECK IT OUT!

Bundle



**Phonemic Awareness
Small Group Games**



**Letter
Identification**
Rhyming
**Coming
Soon!**

**Initial
Sound**
**Coming
Soon!**

Blending
**Coming
Soon!**

Segmenting
**Coming
Soon!**

**Final
Sounds**
**Coming
Soon!**

**Substituting
Phonemes**
**Coming
Soon!**

**Adding
Phonemes**
**Coming
Soon!**

**Deleting
Phonemes**
**Coming
Soon!**

Do you and your students like these games and looking for more? Save money and buy the bundle!

