

Hands-on, interactive research project for Kindergarten and 1st Grade


Scroll to take a peek inside






• Prepare Materials

- scissors
- glue
- markers, crayons, or colored pencils
- copies of lapbook pages
- file folder, construction paper, or notebook (fold one side to the middle, then fold the other side to the middle





Create Lapbook Break the activities up into different days or sessions. I like to do one activity (flap) a day. Students will cut & glue each flap to the folder and

- complete the activity.
- Complete various activities throughout the week to place into folder.
- Decorate the front.
- Bring home to share with families.



Label a Veteran

Label a Flag


Veterans Day Facts

Veterans Day KWL

Branches of Services


Thank You Writing Prompt

And More!!!




What's Included:

Each template has step by step directions to tell you how to cut and fold each flap!







What Teachers are Saying...

"My first graders enjoyed working on this project. We used as a display during Veterans Day in the library."

"ILOVE this resource. It was engaging and very informative. My students learned so much!"

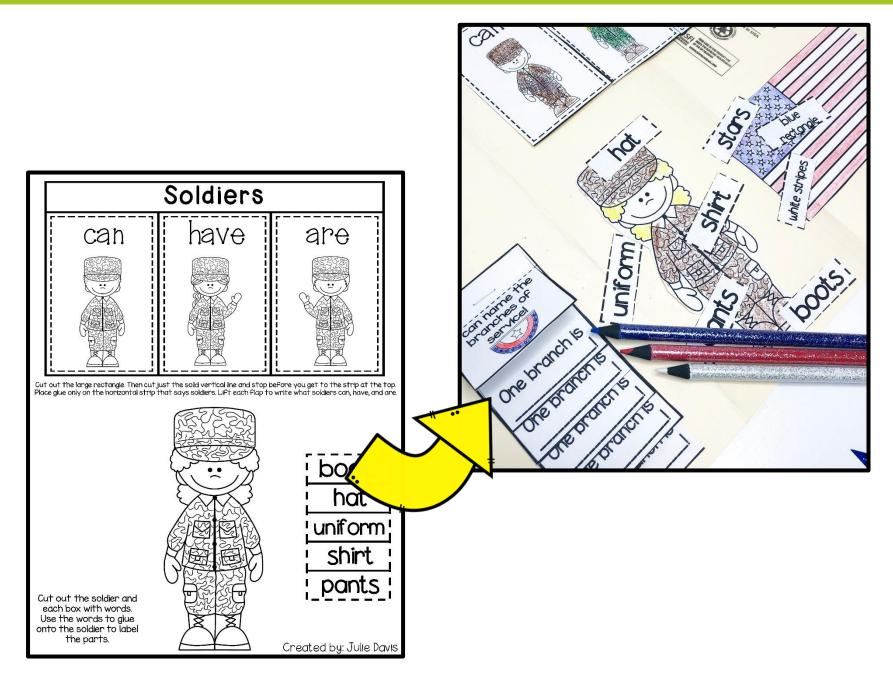




Fasy to Make and Assemble

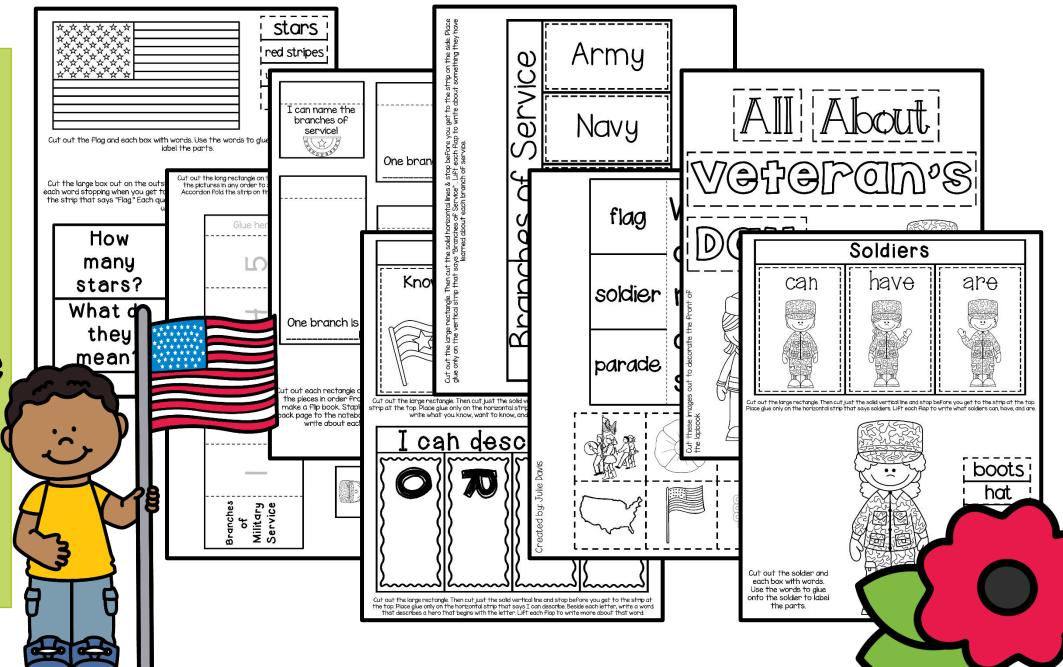
Simply print the templates and let your students complete and create!

These templates go just beyond a worksheet. They become interactive!



Printable Jemplates

Lots of templates included to use in the lapbook. Pick and choose which ones work best for your students.





By the Byndle and Sare!

CLICK HERE TO CHECK IT OUT!



3 Weeks of Lapbooks to use all month long!



Veterans Day

Turkeys

Thanksgiving